Confidence must be earned



CIO INSIGHTS | JANUARY 2019

Investment perspectives for a new regime of returns



Pascal BLANQUÉ Group Chief Investment Officer



Vincent MORTIER Deputy Group Chief Investment Officer

## CIOs' Letter

After two years of positive performance across the board, with almost no asset class in negative territory, 2018 is marking a change of direction, with an unprecedented percentage of asset classes in red. This may cause a sense of uncertainty among investors facing uncharted waters ahead. The challenge has been even bigger for European investors still living in a zero-rate era, facing an environment of no returns on the bond side and losses across all risk assets, exacerbated by idyosincratic stories such as the Italian budget confrontation and by the still uncertain Brexit scenario.

To navigate this market phase, we must recognise that investor sentiment, more than fundamentals and instrinsic value, is driving markets today. In fact, on one side the economy remains resilient, but after a very long expansion, the feeling that the music is changing and we may be heading towards a recession in the next couple of years, is gaining ground. The economic slowdown is occuring at diverging rates and at a time of profound transformation in global trade dynamics. This, compounded with the geopolitical tensions and the fact that the earnings peak is behind us, is increasing the risk that an already very long cycle may be nearing its end.

We don't buy the view that the cycle is over yet, though risks are certainly tilted on the downside. In our view, instead, in an era of the dominance of politics, where sentiment can move fast, some of the recent market moves have the features of an overshoot on the downside that can offer opportunities for long-term risk-taking, bearing in mind that short term volatiiliy will persist. This caveat is key, especially at this stage of the cycle and with still high political uncertainty.

The big question is, therefore, if it is time or not to increase risk allocation and how. We call for starting the year with a defensive stance on the core allocation, with a focus on quality, value and liquidity and adding risks throughout the year in oversold assets that may offer compelling long-term risk-adjusted returns, while keeping a strong focus on sustainability of debt and earnings growth. In this respect, the areas where we see most opportunities to be played in 2019 are Emerging Markets (both bonds and equities) as we approach a possible pause in the Fed hiking cycle that could benefit these investments and European equities, once some political risks will diminish after EU elections.

Patient and selective investors, able to look beyond short term noise and accept the higher volatility of a late cycle featuring rising political risks, will be able to navigate these uncertain waters. Asset managers, on their side, should answer these challenging times by launching innovative solutions to help enhance risk-adjusted returns, manage behavioural risks and increase the likelyhood that investors will reach their goals. Alignment of goals, investment horizons and risk tolerance (keeping in mind that today's environment may require some additional risk taking) will be the compass to navigate with success this new market phase.

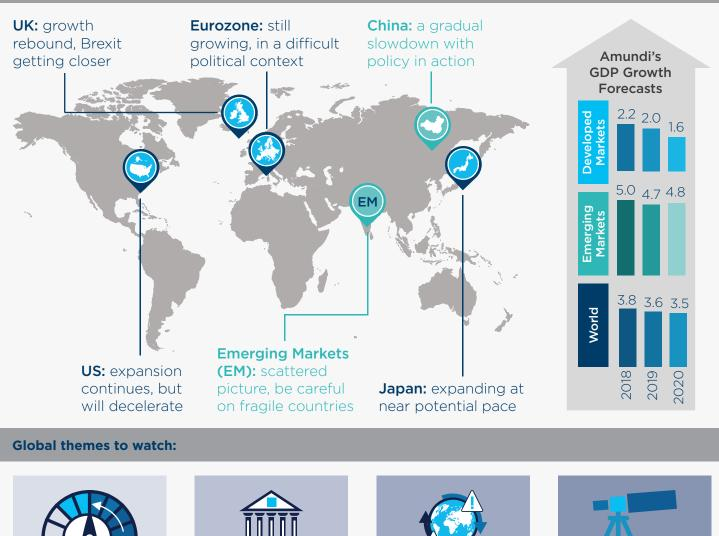
Pascal Blanqué

**Vincent Mortier** 



## GLOBAL MACRO OUTLOOK Economic Slowdown at Diverging Rates

#### **Regional disparity set to increase:**



MULTISPEED DECELERATION, BUT NO DRAMA

Downside risks prevail in the short term but looking ahead to the medium term, we expect more desynchronised cycles. DIMINISHING CENTRAL BANK LIQUIDITY

Uncertainty regarding Central Banks' actions will increase as the cycle matures. As US growth decelerates, the Fed will likely stop hiking rates.

DOMINANCE OF

POLITICS

Protectionism, European parliamentary elections and Brexit will be key elements to watch, keeping volatility high and calling for risk premiums. Some challenges have to be monitored in the long term: retreat of global trade, high/growing debt levels, climate change risk.

LONG-TERM RISKS:

**GLOBAL TRADE**,

DEBT, CLIMATE CHANGE

Important information: the views expressed regarding market and economic trends are those of the author and not necessarily Amundi, and are subject to change at any time. These views should not be relied upon as investment advice, as securities recommendations, or as an indication of trading on behalf of any Amundi product. There is no guarantee that market forecasts discussed will be realised or that these trends will continue. These views are subject to change at any time based on market and other conditions and there can be no assurances that countries, markets or sectors will perform as expected. Investments involve certain risks, including political and currency risks. Investment return and principal value may go down as well as up and could result in the loss of all capital invested. This material does not constitute an offer to buy or a solicitation to sell any units of any investment fund or any service. Amundi is a trading name of the Amundi Asset Management S.A. group of companies. Unless otherwise stated, all information contained in this document is from Amundi Asset Management and is as of 27 December 2018.

Source: Amundi Research. Forecasts at 27 December 2018.

Date of First Use: 02 January 2019. Devised by: Claudia Bertino and Laura Fiorot, Amundi Investment Insights Unit.



## FOUR THEMES FOR INVESTING IN A LATE CYCLE



#### EQUITY RESILIENCE IN FOCUS

Play rotations of themes with a selective approach amid rising volatility

A still constructive earnings outlook should support equity markets' appeal, based on a rotation of themes. Selection, with a focus on quality, valuation and ESG factors across the board will be key to navigate uncertain markets.

#### **Rotation towards value**



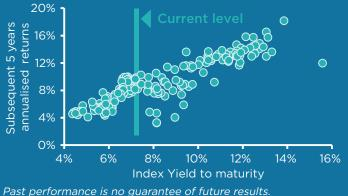


SEEK ENTRY POINTS FOR THE LONG TERM Get ready for selected opportunities coming

from market dislocations

Moving forward, investors should seek entry points to benefit from recent price dislocations. One area is Europe, once the political risk diminishes. Emerging markets (EM bonds in particular) could be another bright spot, as the threat from rising interest rates and a strong dollar are likely to dissipate.

#### EM Bond Yields vs subsequent 5 year returns



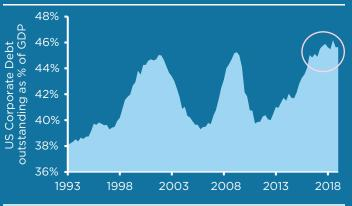


#### BONDS BACK TO THE CORE

Add quality and flexibility in bonds to face high debt and lower liquidity

With the Federal Reserve approaching a pause in the hiking cycle, most of the rate rises are behind us. Bonds are going to be back in focus but flexibility will remain key. In credit, lower liquidity provision from central banks globally and still high levels of debt, will call for the selection of quality bonds.

#### US Corporate debt at historical highs





#### **DIVERIFY, DIFFERENTLY**

Enhance diversification to address lower risk adjusted returns

With lower expected returns ahead and high economic and political uncertainty, capital preservation will be key, as well as exploring new frontiers to increase return potential. For investors, it is time to embrace innovative investment solutions, going beyond traditional boundaries (liquid/illiquid, active/passive....).



Source: Amundi Research. Data as of 27 December 2018. In chart 1, lines represent the ratio between MSCI value and MSCI growth index performance by region, rebased at 100 at 30 Dec 2016. When the line trends higher it means that value over performs growth. Chart 2 shows the ratio between the US corporate debt outstanding and US GDP. In Chart 3 dots represent monthly data points since Dec 1997 (earliest available) to Nov 2018 yield to maturity and subsequent 5-year annualised returns for the index JPMorgan EMBI Global Diversified (EM sovereign debt in USD).

Notes: The MSCI information may only be used for your internal use, may not be reproduced or redisseminated in any form and may not be used as a basis for or a component of any financial instruments or products or indices. None of the MSCI information is intended to constitute investment advice or a recommendation to make (or refrain from making) any kind of investment decision and may not be relied on as such. Historical data and analysis should not be taken as an indication or guarantee of any future performance analysis, forecast or prediction. The MSCI information is provided on an "as is" basis and the user of this information assumes the entire risk of any use made of this information. MSCI, each of its affiliates and each other person involved in or related to compiling, computing or creating any MSCI information (collectively, the "MSCI Parties") expressly disclaims all warranties (including, without limitation, any warranties of originality, accuracy, completeness, timeliness, non-infringement, merchantability and fitness for a particular purpose) with respect to this information. Without limiting any of the foregoing, in no event shall any MSCI Party have any liability for any direct, indirect, special, incidental, punitive, consequential (including, without limitation, lost profits) or any other damages. (www.mscibarra.com). Indices are unmanaged and their returns assume reinvestment of dividends, and unlike actual portfolio returns, do not reflect any fees or expenses. It is not possible to invest directly in an index. Date of First Use: 2 January 2019. Devised by: Amundi Investment Insights Unit.



"Diversification has been challenged in 2018, as almost all ingredients (asset classes) were poor (negative performing)."

# 2018: An unprecedented year since 2008

2018 has proved to be very challenging for portfolio construction, as well as showing a changing regime of returns. To put this into perspective, in the years 2002 to 2017, our analysis shows that, on average, around 82% of major asset classes (including 21 different indexes of regional government bonds, equity and commodity markets) recorded positive performances. In 2018, the story has changed: we have experienced an unprecedented year in which around 70% of asset classes globally have been in negative territory and the few positive areas recorded performance in the low single digit range 3%.





Source: Amundi, Bloomberg. Data as of 27 December 2018. Analysis on 21 asset classes. For reference asset classes indexes see Figure 2.

"Tariffs' imposition was a big game changer in the year, contributing to the divergence between US assets and the rest of the world." The imposition of tariffs by the US administration was the big game changer in what we see as the return of a greater role of politics (driven by inward looking forces) in financial markets. This contributed to the divergent dynamics between US assets (US Treasury and US Dollar) and EM (with EM equity worst performing).





Source: Amundi, Bloomberg; annual return in local currency for 21 asset classes and 5 currencies. Index providers: Cash, Government bonds and EM Bond indexes are from JPMorgan. Corporate bond indexes are from BofA Merrill Lynch. Equity indexes and EM currency index are from MSCI. Commodities indexes are from Bloomberg Barclays. All indices used to represent asset classes are in local currency. Past performance is no guarantee of future results. Data as at 31 December 2018.



## environment."

"Bond investing had

also been challenged

by the rising rate

In addition, non-US-dollar investors faced the challenge of high hedging costs, making it difficult for them to exploit even modest opportunities in US assets. The fixed income component also disappointed investors. In fact, against a backdrop of rising rates within an overall low rate environment, returns on core government bonds did not generally perform as a traditional diversification engine and for government bond investors, the last two years have been among the worst performing over the last two decades.



#### Figure 3: Challenges also from core bonds and USD hedging costs

Source: Amundi. Data as of 27 December 2018. The chart on the left shows 2 years rolling total return on Bloomberg Barclays indexes. The chart on the right shows the three-month currency hedge cost for euro-based investors on an annualized basis. This is based on the assumption the investors sell the euro to buy dollars in the spot market and simultaneously sell the foreign currency in the forward market to buy back euros.

This world of unsatisfactory returns came with episodes of volatility, based on multiple sources of uncertainty. The tightening cycle of the Federal Reserve, coupled with stretched valuations in financial markets, was the basis of the February risk-off episode. A sequence of ongoing price dislocations also emerged throughout the year: starting with idiosyncratic stories in emerging markets (Argentina, Turkey), the risk-off sentiment has been further exacerbated in Europe by the Italian budget situation.

More recently, markets have started to price in a synchronised slowdown in global growth, hence the belief that we have reached the peak in earnings acceleration and should prepare for a slowdown in 2019 and 2020. As a result, the most recent moves, have broadened their effects to the most stretched areas (in terms of valuations in the US market), marking a further rise in volatility that, in our view, will persist next year. The dominance of politics, a key feature of this market phase, is also contributing to the rising volatility and represents a potential trigger of risk-off episodes, especially in a phase of the cycle when markets are more vulnerable to changing market sentiment. Yet, when sentiment shifts, is also when price dislocations can open-up opportunities for long term investors.



#### Figure 4: US Technology megastocks lead the recent volatility rise

Source: Amundi, Bloomberg. Data as of 27 December 2018. FAANG= acronym for Facebook, Amazon, Apple, Netflix, Google

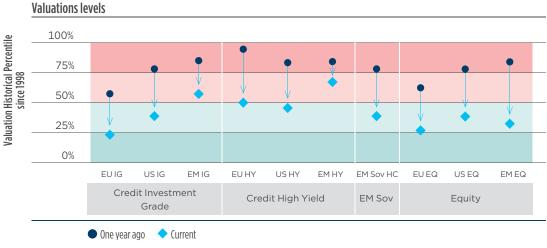


"Volatility is back and is set to remain higher than in the past post crisis era. Areas most vulnerable or where valuations are more stretched is where risk-off sentiment is materialising." "We expect a low return regime to persist, but less stretched valuations may offer more opportunities in 2019 compared to 2018."

## Investment themes for 2019

We expect the key features for 2019 to be: decelerating global growth, the continuation of trade disputes, weakening earnings outlook from the current peak and higher volatility. However, in our view, moving forward, investors may find more opportunities compared to 2018, as some areas have already repriced and hence we enter the New Year with less stretched valuations across the board.

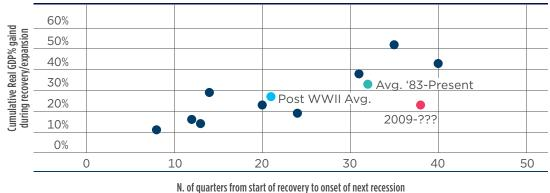
#### Figure 5: Less stretched valuations across the board



Source: Amundi, Bloomberg and Reuters Datastream. Data as of 26 December 2018 (21 November 2018 for Equity indexes). EU IG, US IG, EM IG, EU HY, US HY, EM HY are BofA Merrill Lynch Corporate Bond Index (IG = Investment Grade, HY = High Yield). EM Sov HC = JPMorgan EMBI Global Diversified. EU EQ, US EQ. EM EQ are MSCI Indexes for equity markets. All indexes are for a specific region (EU= Europe, US= United States, EM= Emerging Markets). Analysis based on spreads for bond indexes and on 12 Month Forward PE ratio for equity indexes.

The first half of the year will still be highly uncertain as geopolitical events (Brexit and European elections in May) will weigh on investor sentiment. The market focus will be on growth expectations and monetary policy. Key to assessing expectations on both fronts, is the evolution of political actions, in particular on the tariffs front and their implications on business and investor sentiment. Should the US economy start to slightly decelerate, as we believe, with inflation still under control, overall this could be good news for the market, as the Fed could pause the hiking cycle with the aim to further prolong the economic cycle.

#### Figure 6. US economic cycle - the second longest, but not so strong



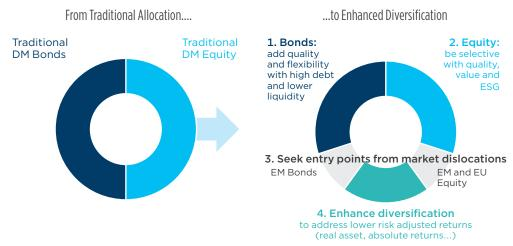
Source: Amundi, Bloomberg. Data as of 27 December 2018.

The Fed is walking on a tightrope. After a great 2018 supercharged by the fiscal stimulus, GDP growth is set to decelerate and the engineering of a soft landing is going to be key to avoid a dangerous overtightening of financial conditions that could damage not only the US economy but also the global cycle. Less tightening of financial conditions could, on the contrary, help to further prolong the US economic cycle that despite being the



"The market focus will be on growth expectations and monetary policy in order to assess how long the economic cycle may last." second longest is not so strong by historical standards and would also be supportive for some selective risk-taking throughout the year. However, as the overall debt in the system remains high, investors should be careful in assessing market opportunities and put debt sustainability at the forefront of the selection criteria.

Against this backdrop, investors should seek to build resilient portfolios around 4 key themes.



#### Figure 7. Build resilient portfolios for a late cycle

Source: Amundi, Bloomberg. Data as of 27 December 2018.

1. EQUITY RESILIENCE IN FOCUS

#### Play rotations of themes with a selective approach amid rising volatility

A still constructive earnings outlook should support equity markets' appeal, based on a rotation of themes. Selection, with a focus on quality, valuation and ESG factors across the board will be key to navigate uncertain markets.

#### 2. BONDS BACK TO THE CORE

#### Add quality and flexibility in bonds to face high debt and lower liquidity

With the Federal Reserve approaching a pause in the hiking cycle, most of the rate rises are behind us. Bonds are going to be back in focus, especially in the US where a more neutral duration stance is advisable at this point of the hiking cycle, but flexibility will remain key. In credit, lower liquidity provisions from central banks globally and still high levels of debt, will call for the selection of quality bonds.

#### 3. SEEK ENTRY POINTS FOR THE LONG TERM

#### Get ready for selected opportunities coming from market dislocations

Moving forward, investors should seek entry points to benefit from recent price dislocations. One area is Europe, once the political risk diminishes. Emerging markets (EM bonds in particular), but also EM equity could be another bright spot, as the threat from rising interest rates and a strong dollar are likely to dissipate. Here an unconstrained approach that can combine equity and bond opportunities across the EM landscape could offer a compelling way to re-enter the market, by playing opportunities across the capital structure. In fixed income markets, selective pockets of values could also materialise later in the year in the high yield segments, especially in Europe, where valuations are becoming more attractive and fundamentals are solid.

#### 4. DIVERSIFY, DIFFERENTLY

#### Enhance diversification to address lower risk adjusted returns

With low expected returns ahead and high economic and political uncertainty, capital preservation will be key, as well as exploring new frontiers to increase return potential and mitigate possible downside. With this aim, unconstrained and absolute return approaches, with a strong risk management discipline, should deserve a greater role in the asset allocation.

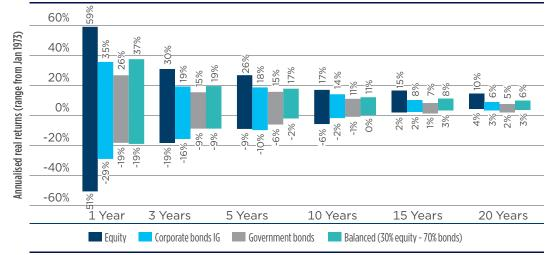


"In our view, investors should play defensive, enhance diversification and exploit market opportunities that offer compelling risk/return profiles." "Tough times can lead to behavioural mistakes. It is key to keep a strong focus on each investment time horizon".

# The way forward: back to basics and innovation

#### Focus on investment horizon

From an investor perspective, this market phase will require maintaining a strong focus on keeping the appropriate time horizon, despite short-term challenges. To ensure this alignment, it would be appropriate to segment the portfolios among multiple investment horizons, reflecting different needs/objectives. Investments designed for a short-term horizon should be focused more on downside risk mitigation, as also more conservative asset classes such as government bonds or conservative balanced portfolios (70% bonds/ 30% equity) can experience significant losses in the short-term, while they rarely did in the past, over a horizon of 5 years or more. With a long-term view, it is key to explore risk assets, equity in particular, as with a very long investment horizon this tends to be the best performing asset class.



#### Figure 8: Range of real returns on major US assets for different time horizons

Source: Amundi, Bloomberg. Analysis on monthly data from January 1973 to November 2018. Equity =S&P500, Corporate bonds IG = ICE BofAML US Corporate, Government bonds = ICE BofAML US Treasury &Agency, Balanced = 30% Equity + 35% Corporate IG + 35% Government bonds. Annualised real returns=annualised nominal returns less US CPI Inflation. Past performance is no guarantee of future results.

#### **Back to fundamentals**

When looking at the medium to long-term horizon, investors should acknowledge that future expected returns will probably be lower, compared to in the past, especially in Europe where bond yields remain very low and therefore bond return expectations in core government bonds stay subdued. With the end of the secular bull markets in bonds, investors will have to get back to fundamentals in search of long-term value and also be ready to take more risk to exploit higher yielding opportunities.

Therefore, the key variables to watch in search of opportunities will be;

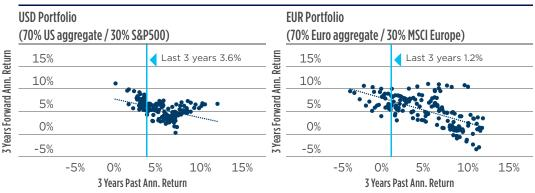
- **Earnings growth:** as interest rates are unlikely to either jump or crash, it is time to focus on the long-term real driver of returns i.e. earnings, versus the monetary driver i.e. interest rates;
- Long-term themes and growth variables: as we move away from a cycle of synchronised upswing supercharged by the US fiscal stimulus, the still relevant features of the so called secular stagnation remain (lack of productivity growth, high debt, demographic challenges etc.) and will determine the long-term patterns of growth;
- Selection based on sustainability of debt and earnings: moving from a long decade of market directionality, with the tailwind of quantitative easing, towards an era of lower liquidity in the system and tightening in financial conditions, investors should become more selective and focus on debt, leverage and earnings sustainability at the security level.



"Looking ahead we foresee an era of lower expected returns, in which investors in search for value will have to focus on fundamentals". "Mean reversion patterns, which characterised markets over the last 20 years, should favour some assets where valuations seems overly pessimistic".

#### Mean reversion matters

Keeping the appropriate horizon is also important for reducing the risk of behavioural mistakes, i.e. exiting the market and not re-entering it in a timely manner when a rebound materialises, thereby causing a crystallisation of losses. In fact, as investments exhibit a mean reversion pattern, future performance will likely not mirror most recent ones. This has occurred for instance over the last 20 years (see figure 9) when 3 years of poor annualised returns in a defensive balanced portfolio (70% bonds, 30% equity) have been generally followed by 3 years of better returns. Hence, mean reversion patterns should favour some assets where current valuations seems overly pessimistic, such as in the equity space.



### Figure 9: Three years back vs three years forward performance for defensive balanced portfolios (70% aggregate bonds/30% equity)

Source: Amundi, Bloomberg. Analysis on monthly data from 31 December 1998 to 27 December 2018. US and Euro aggregate indexes from Bloomberg Barclays. Past performance is no guarantee of future results.

#### Innovation to enhance the risk-adjusted returns

The launching of innovative solutions to enhance risk-adjusted returns will be key to help investors to reach their long-term goals. In this respect we see 4 major areas of innovation:

- Continuum solutions across liquid and illiquid assets. In an era of still low rates, especially in Europe, investors in search of higher yield, with a long-term horizon and able to bear some liquidity constraint, can benefit from embracing a flexible allocation approach, across the full spectrum of markets and segments, ranging from public to private markets and from liquid corporate bonds (both IG and HY) to less liquid assets (including secured assets, private debt, and structured finance related debt).
- Including factor investing across the board. In an era of low expected returns, we think investors should further embrace factor investing. While the benefits of equity factor investing have been already somewhat explored by investors, thanks also to the development of smart beta and factor investing solutions, we think it is time to extend factor investing also to other asset classes such as fixed income.
- **Go further on ESG.** ESG investing is going mainstream among institutional investors, in particular in Europe, where regulators are also starting to recommend to take into consideration long-term ESG principles. At the same time, we are also seeing improvements in ESG reporting from issuers and increasing interest from investors that should reinforce the favourable trend in ESG investing.
- Thematic investing around key material long-term themes for investors. Investors with a long-term horizon, can also exploit thematic investing around well-defined themes underpinned by social or economic transformation that can result in profound and material transformations at company and sector levels with a high degree of probability. Themes that are emerging as most likely to have impact in the future, are for instance, the ones related to climate change, driven by increasing regulation, pushed by policy makers, as well as awareness by investors.



"With lower expected returns compared to the last 10 years, investment innovation is key to seek new ways to enhance long-term risk adjusted returns".

#### **Important Information**

The MSCI information may only be used for your internal use, may not be reproduced or redisseminated in any form and may not be used as a basis for or a component of any financial instruments or products or indices. None of the MSCI information is intended to constitute investment advice or a recommendation to make (or refrain from making) any kind of investment decision and may not be relied on as such. Historical data and analysis should not be taken as an indication or guarantee of any future performance analysis, forecast or prediction. The MSCI information is provided on an "as is" basis and the user of this information assumes the entire risk of any use made of this information. MSCI, each of its affiliates and each other person involved in or related to compiling, computing or creating any MSCI information (collectively, the "MSCI Parties") expressly disclaims all warranties (including, without limitation, any warranties for a particular purpose) with respect to this information. Without limiting any of the foregoing, in no event shall any MSCI Party have any liability for any direct, indirect, special, incidental, punitive, consequential (including, without limitation, lost profits) or any other damages. (www.mscibarra.com).

Indices are unmanaged and their returns assume reinvestment of dividends, and unlike actual portfolio returns, do not reflect any fees or expenses. It is not possible to invest directly in an index.

Diversification does not guarantee a profit or protect against a loss.

Unless otherwise stated, all information contained in this document is from Amundi Asset Management and is as of 27 December 2018. The views expressed regarding market and economic trends are those of the author and not necessarily Amundi Asset Management, and are subject to change at any time based on market and other conditions and there can be no assurances that countries, markets or sectors will perform as expected. These views should not be relied upon as investment advice, as securities recommendations, or as an indication of trading on behalf of any Amundi Asset Management product. There is no guarantee that market forecasts discussed will be realised or that these trends will continue. Investments involve certain risks, including political and currency risks. Investment return and principal value may go down as well as up and could result in the loss of all capital invested. This material does not constitute an offer to buy or a solicitation to sell any units of any investment fund or any services.

Date of First Use: 02 January 2019.



Claudia BERTINO Head of Amundi Investment Insights Unit

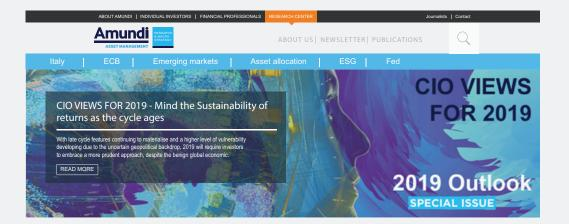


Laura FIOROT Deputy Head of Amundi Investment Insights Unit

#### AMUNDI Investment Insights Unit

The Amundi Investment Insights Unit (AIIU) aims to transform our CIO expertise, and Amundi's overall investment knowledge, into actionable insights and tools tailored around investor needs. In a world where investors are exposed to information from multiple sources we aim to become the partner of choice for the provision of regular, clear, timely, engaging and relevant insights that can help our clients make informed investment decisions.

#### Discover Amundi investment insights at our website www.amundi.com/





#### **Chief Editors**

Pascal BLANQUÉ Chief Investment Officer

Vincent MORTIER Deputy Chief Investment Officer

Visit us on:



